

KEY DATA FROM SPAIN'S NATIONAL

HEALTH SYSTEM

Population



)	l	n	h	ıa	a	b	it	ta	ı	n	t	S	
•								٠					
		•											

20% of them older than 65

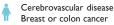
83 years is the life expectancy of someone born now 79 of those years will be lived in good health

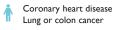




433,163

Causes







people believe they are in good health

rincipal chronic health problems

26% High cholesterol 21% High blood pressure 20% Mental health 16% Lower back pain 12% Osteoarthritis 9% Diabetes





Full Portfolio of Services for all people who reside in Spain.



10% in children and infants 10% 👬 10%



Nutrition

68% eat **fruit** 7|% 64%

47% eat vegetables 52% 👫 🐧 41%



36% do not do any physical activity 40% A 32%



20% smoke tobacco daily 16% 👬 23%



35% drink weekly 25% 46%



11% of adults have consumed cannabis 7% 14% and **2** % **cocaine** 1% 🦣 🧥 4% in the past 12 months

The data collected in this infographic are the most recent available in each of the existing sources of information in the Health Information System, at:

National Health System professionals

Medicine

174,000

professionals in primary healthcare professionals in hospital healthcare 44,000 93,000 4,000 professionals in accident and emergency services (phone nos.112/061) professionals training to be specialists 33.000



Nursing 224,000

44,000 professionals in primary healthcare professionals in primary idealthcare professionals in hospital healthcare professionals in accident and emergency services (phone nos.112/061) professionals training to be specialists 172,000 4,000 4,000



Other professionals

371,000

38,000 other professionals in primary healthcare other professionals in hospital healthcare other professionals in accident and emergency 313,000 17,000 services (phone nos.112/061) other professionals training to be specialists

Healthcare



Primary healthcare centres

3.000 healthcare centres doctor's offices

2,000 outpatient accident and emergency services

242 million medical consultations 143 million nursing consultations 87 million teleconsultations 13 million home visits 34 million emergencies



Accident and emergency (phone nos. 112/061)

3.000 ambulances 8 million healthcare demands

ambulances mobilized for 1,000 healthcare demands



Hospitals

449

115.000 heds

outpatient hospital places

reference centres, services and units 47

hospitals with an authorized transplant programme

4 million hospital admissions

7.8 days overall average stay

6.7 days average stay in acute-care hospitals € 5,158 average cost of each hospital stay

87 million consultations

94 days average waiting time for first consultation surgical interventions (with or without hospitalization) 3,5 million 121 days average waiting time for non-urgent

transplants

5,863 emergencies 23 million

Research and innovation



Instituto de Salud Carlos III (Carlos III Health Institute)

Intramural centres

Centers of excellence in human health

Centers linked to Carlos III Health Institute

Research institutes and networks

- 35 accredited research institutes
- results-oriented cooperative research networks in health (RICORS)
- network biomedical research centers (CIBER)
- research support platforms

Health expenditure





7.4% GDP € 2,079

per inhabitant 7 out of 10 euros dedicated to curative care rehabilitation, and

long-term care € 14,1 billion in prescriptions for medication



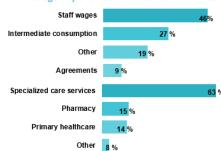
2.6% GDP € 726 9 out of 10 euros

per inhabitant are direct payments by households, mainly for curative care and rehabilitation (including dental care), medication (including co-payment), lenses and hearing aids.



10.0% GDP € 2,805 per inhabitant

Distribution of public health expenditure managed by the Autonomous Communities



Citizens' opinion





Health system

6 Out of 10 people consider that the health system works well

Fewer than 3 out of 10 believe that it

More than I out of IO believe that it should be

Assessment by the users of the National Health System

Hospital care and stay		7,2
Primary healthcare consultations	6,4	
Accident and emergency care	6,2	
Specialized care consultations	6,0	



